

SPECIFICATION GUIDE 2018





SINCE 1983

## WE ARE DANA INNOVATIONS





#### INVENT. LEAD. REINVENT.

Established in 1983, with the invention of the first in-wall speaker, Southern California-based Dana Innovations encompasses the Sonance, iPort and TRUFIG brands. Our philosophy is that great design is about attention to detail. Traditionally, technology can compromise the flow and integrity of a space. We believe in offering the custom installer and the design community the creative freedom to blend architecture and technology seamlessly in any space. With distribution in over 120 countries around the world and 18 unique product categories, each of our brands offer innovative and unique solutions for today's most discerning spaces.



Since our beginning over thirty years ago, Dana Innovations has continued to invent, lead and reinvent, creating new categories and pushing the boundaries of technology and design. Dana Innovations is regarded as a founder of the custom installation industry, and is a driving force today.

## CEDIA LIFETIME ACHIEVEMENT: SCOTT STRUTHERS

Recognizes Sonance founder Scott Struthers for inventing the in-wall speaker and major contributions in the establishment of the custom installation industry.

#### CEDIA HALL OF FAME: SONANCE 1 SPEAKER

Recognizes Sonance 1 as the industry's first in-wall and in-ceiling speaker solution.

#### CEDIA HALL OF FAME: SA2 SPEAKER

Recognizes Sound Advance (acquired by Sonance) SA2 as the world's first invisible speaker.

#### CEDIA HALL OF FAME: SONAMP 260

Recognizes Sonance SonAmp 260 as the industry's first distributed audio amplifier.

#### CEDIA HALL OF FAME: IPORT IW

Recognizes iPort IW as the industry's first in-wall dock for iPod.

#### CEDIA HALL OF FAME: ARCHITECTURAL SERIES SPEAKERS

CEDIA HALL OF FAME: VISUAL PERFORMANCE SERIES SPEAKERS

#### TABLE OF CONTENTS

3	We Are Dana Innovations		
4	Table of Contents		
5-6	Technology that Complements, Not Competes		
7-16	How Do You Want Your Sound to Look?		
17-18	18 Categories		
19-22	Visual Performance		
23-24	Architectural Series		
25-26	Invisible Series		
27-28	Amplifiers		
29-32	Surround Sound Reference		
33-36	Surround Sound Cabinet Subwoofers		
37-38	Soundbar		
39-40	Outdoor Audio		
41-44	Sonance Landscape Series		
45-48	Sonarray		
49-50	Extreme		
51-52	Mariners and Rocks		
53-54	Professional Series		
55-56	Design Services		
57-58	iPort		

## TECHNOLOGY THAT COMPLEMENTS, NOT COMPETES

Sonance believes there's more to exceptional speakers than sound alone. They must strike the perfect visual note as well. The shape, the size, the finish and placement; every detail should be considered in the context of the room itself. The right choice not only complements your design, it becomes a part of the design, as deliberate and personal as the flooring below and the lighting above.

30 plus years after we invented the first in-wall speaker, Sonance continues to set the standard for premium loudspeakers. Sonance speakers bridge the gap between aesthetic appeal and acoustic performance by transforming the choice of speaker from an afterthought to an integral element of design.





#### The dilemma of design and technology

Typical home technology and distributed audio does not consider the design intent or the aesthetic theme of the space. The result can turn a thoughtfully designed space into a clutter of home technology.

#### Preserve the integrity of your design

Sonance's approach to distributed audio is designed to blend in or even disappear into a space, allowing the original design vision of the space to come through.



## HOW DO YOU WANT YOUR SOUND TO LOOK?

Matching speakers with lighting is the best way to create visual consistency in the space.



#### Audio should look like it was designed to be in the space

Start with the lights. Most distributed audio speakers will live in the same space as ceiling lights. The lighting in the ceiling is chosen to fill the space with suitable light and complement the space's design vision. In order to achieve a harmony between lights and speakers, it makes sense for the speakers to match the lighting. You can suit every aesthetic by selecting speakers that are the same shape, size and installation profile as the lighting.



## EVEN, BALANCED COVERAGE

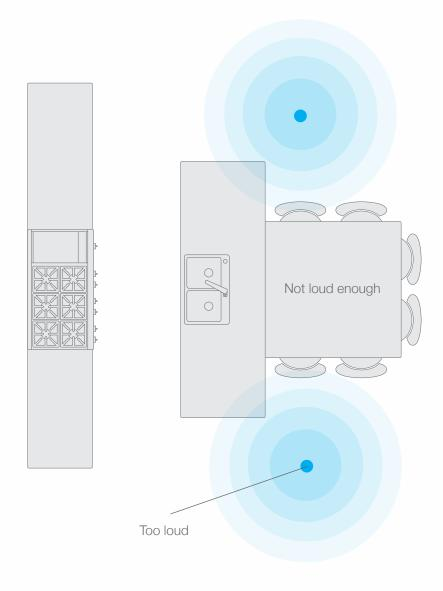
Just as you have several lights across your ceiling to achieve consistent light levels, the same principle applies to your speakers.





#### The Traditional Approach

With only two speakers in a room, you have uneven volume levels; too loud under the speakers and too quiet away from them. Similarly, if there are only two lights in this kitchen, it would exhibit the problems of hot spots with areas that are too bright and areas that are too dim.



Uneven sound levels will compromise the atmosphere in your room resulting in "hot spots".






## EVEN, BALANCED COVERAGE

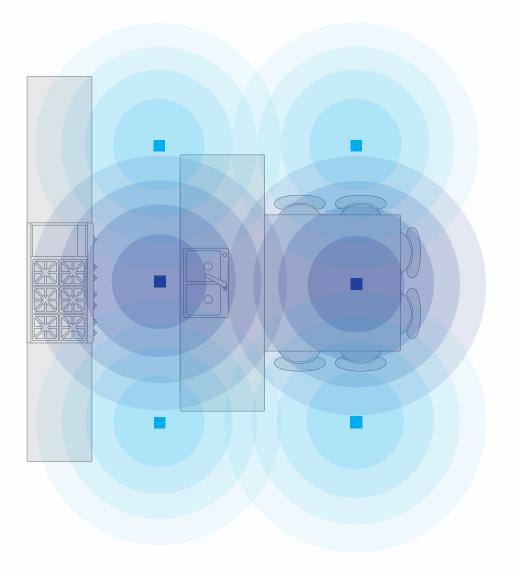
Just as you have several lights across your ceiling to achieve consistent light levels, the same principle applies to your speakers.





#### **Immersive Sound**

By using several smaller satellite speakers, hidden subwoofers and DSP amplifiers, you will not only enjoy perfectly even sound coverage throughout the room, it will also be less visually intrusive.



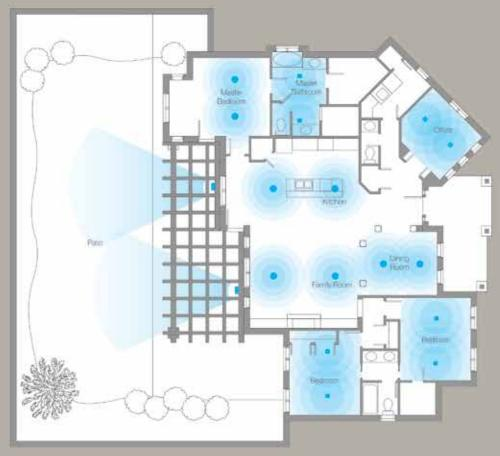
Everyone enjoys the perfect audio level, no matter where they are in the room. The combination of dedicated subwoofers with a small opening consistent with the satellite speakers ensures an immersive sound experience throughout the space.



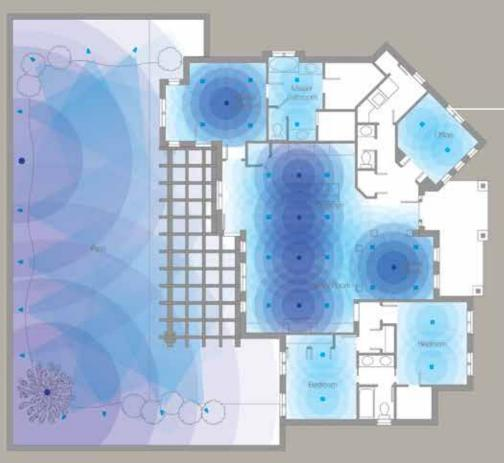


#### A BETTER APPROACH TO HOME AUDIO

Many homes are built with a variety of room sizes, from large, open areas conducive to an **immersive sound experience**, to smaller enclosed areas where immersive sound is not critical. To achieve the desired audio performance in each room, a mix of speaker systems may be utilized; from systems with satellite speakers and hidden subwoofers, to those resembling a more traditional speaker pair solution.



The Traditional Approach



The Optimal Approach



#### The New Definition of Performance

Performance is not simply defined by a speaker's fidelity and components. Performance in distributed audio is defined by striking the optimal balance between aesthetics, coverage and sonic clarity. Sonance's Speaker Systems & DSP amplifiers are redefining what distributed audio means.

## **AMAZING SONIC PERFORMANCE IN ANY ROOM**

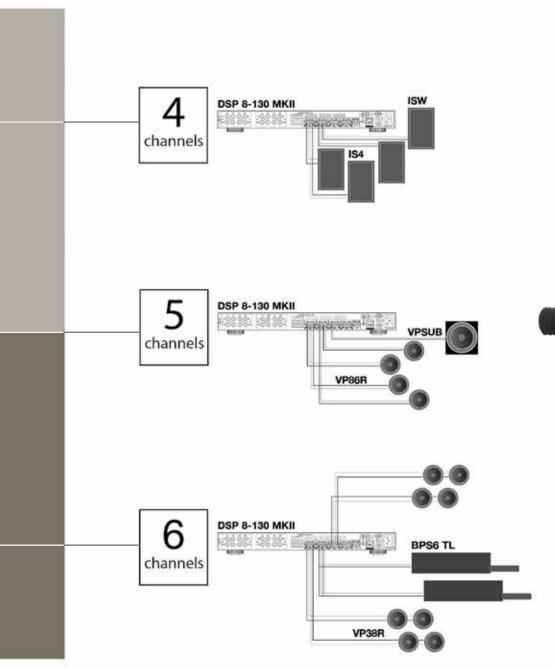


Every space is acoustically different. DSP amplifiers complete every system by offering digital signal processing to optimize the performance of Sonance Systems and Speakers and to help correct for a room's shape, size and furnishings. This ensures audiophile clarity in every room.









#### Adaptable

Whether a space is a new construction, remodel, large or small, DSP amplifiers are powerful and flexible enough to work with various combinations of Sonance speakers and subwoofers.



#### Flexible

Sonance Amplifiers offer the flexibility to power subwoofers and speakers on the same channel.



#### Distributed Audio Systems and Speakers

Visual Performance Series
Systems and Speakers featuring micro trim bezels

Architectural Series
Systems and Speakers with flush in-ceiling aesthetic

Invisible Series
Systems and Speakers completely hidden in walls and ceilings

Digital and DSP Amplifiers
High Resolution DSP amplifiers with presets
for all Sonance loudspeakers

#### **Surround Sound**

Reference Loudspeakers and Subwoofers
Purpose built loudspeakers designed to bring out the best in multimedia content featuring micro trim bezels

Cabinet Subwoofers

Powered cabinet subwoofers that deliver big bass in a small form factor

Soundbar

A wide range of fixed and adjustable-width Soundbars that fit any flat screen TV from 50" up to 85"







#### **Outdoor Systems and Speakers**

#### Sonance Landscape Series

Cover any area with even sound and audiophile quality in 8 Ohm or 70V/100V configurations

#### SONARRAY

Perfectly balanced sound for areas up to 5000 sq. ft. (464 sq. m.)

#### Visual Performance Extreme

Weather resistant in-ceiling and in-wall speakers for patio, spa and marine applications

#### Mariners and Rocks

Weather resistant traditional speakers

#### **Professional**

#### Professional Series 70V/100V Speakers

Complete offering of in-ceiling, pendant and





#### **TRUFIG**

Brings visual consistency to a wide array of devices and hides technology

#### iPort

#### LuxePort

The next level of iPad® charging and mounting

#### LaunchPort

Wall mounted or table top wireless iPad charger and case

#### Surface Mount

Wall mounted iPad charger integrable on nearly any surface

#### Control Mount

In-wall iPad mounts

#### **xPRESS**

Audio Keypad with direct WiFi control for any Sonos® device



## **VISUAL PERFORMANCE**

Sonance Visual Performance Series features an award winning low-profile grille that is paintable to blend into the wall or ceiling. With three shapes and four sizes, several performance levels and a range of specialty application speakers, a consistent look can be achieved for any application in every space.

#### Direct the Sound Where You Want It



Independently pivoting woofers and tweeters allow you to place your speakers where they look the best, while directing the sound for the best sonic performance.

#### Match Your Wall or Ceiling Color



One-piece paintable grilles allow for a single-step painting process, ensuring a high quality result and accurate color matching that allows them to disappear into the surrounding wall or ceiling.



## PERFORMANCE LEVELS

Sonance Visual Performance Series speakers deliver renowned Sonance audio quality in five performance levels.

Constructed from state-of-the-art materials that are extremely rigid and lightweight, Sonance Visual Performance Series Speakers enable music to reproduce accurately and with precise detail.

With multiple performance levels, there is a Sonance speaker for every ear and every budget.



#### LEVEL 8

**Woofer:** Carbon Fiber/Rohacell laminated cone with a rubber surround, extended pole piece

Mid Range (large speakers only): Carbon Fiber/ Rohacell laminated cone with a rubber surround, pivoting

Tweeter: Ceramic dome, Ferrofluid cooled, pivoting



#### LEVEL 6

Woofer: Kevlar/Nomex laminated cone with a rubber surround

Mid Range (large speakers only): Kevlar/Nomex laminated cone with a rubber surround, pivoting

**Tweeter:** Powder coated Aluminum dome, Ferrofluid cooled, pivoting



#### LEVEL 4

**Woofer:** Textured Polypropylene cone with a rubber surround

**Tweeter:** Powder coated Aluminum dome, Ferrofluid cooled, pivoting



#### LEVEL 2

**Woofer:** Textured Polypropylene cone with a rubber surround

Mid Range (large speakers only): Textured Polypropylene cone with a rubber surround

Tweeter: Cloth dome, Ferrofluid cooled, pivoting



#### LEVEL 0

Woofer: Polypropylene cone with a rubber surround

Mid Range (large speakers only): Polypropylene cone with a rubber surround

Tweeter: Cloth dome, Ferrofluid cooled

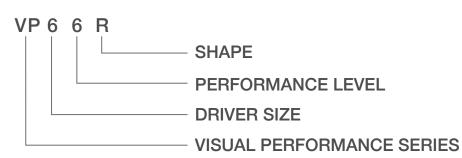
#### **Square Adapter**

Square grille adapter allows the flexibility to convert a round in-ceiling speaker to a square aesthetic without additional cutting into the surface.



# VISUAL PERFORMANCE Simple to Specify

### SPEAKER NOMENCLATURE



### VISUAL PERFORMANCE

#### **IN-WALL**























4" Speakers: VP48, VP46, VP42 Dimensions (WxHxD): 141mm x 225mm x 76mm

6" Speakers: VP68, VP66, VP62 Dimensions (WxHxD): 213mm x 311mm x 89mm

8" Speakers: VP88, VP86, VP82 Dimensions (WxHxD): 254mm x 406mm x 98mm

Sold in pairs

#### **IN-CEILING**













3" Speaker: VP38R Dimensions (DiaxD): 110mm x 98mm

4" Speakers: VP48R, VP46R, VP42R Dimensions (DiaxD): 175mm x 95mm

6" Speakers: VP68R, VP66R, VP64R, VP62R, VP60R Dimensions (DiaxD): 248mm x 121mm

> 8" Speakers: VP88R, VP86R, VP82R, VP80R Dimensions (DiaxD): 295mm x 154mm

> > Sold in pairs (Except VP38R) Square adapter optional

#### IN-CEILING C SERIES





C6R SST

6" Speakers: C6R, C6R SST Dimensions (DiaxD): 229mm x 95mm

Sold in pairs (Except C6R SST)

#### **SQUARE ADAPTERS**









Square Adapter with Grille VP3SQ Dimensions (WxH): 125mm x 125mm VP4SQ Dimensions (WxH): 178mm x 178mm VP6SQ Dimensions (WxH): 251mm x 251mm VP8SQ Dimensions (WxH): 298mm x 298mm

Sold in pairs (Except VP3SQ)

#### THIN-LINE / ULTRA THIN-LINE











VP66 TL

VP66R TL

VP62R TL

VP62R SST/SUR TL

VP52R UTL

In-Ceiling Round Speakers: VP66R TL, VP62R TL, VP62R SST/SUR TL

Dimensions (DiaxD): 248mm x 80mm In-Ceiling Round Speaker: VP52R UTL Dimensions (DiaxD): 248mm x 37mm

> In-Wall Rectangle Speaker: VP66 TL Dimensions (WxHxD): 141mm x 225mm x 63mm

## VISUAL PERFORMANCE SPECIALTY SPEAKERS

#### **EXTREME**









VPXT6 VPXT6R SST

In-Wall Rectangle Speaker: VPXT6 Dimensions (WxHxD): 213mm x 311mm x 63mm

In-Ceiling Round Speakers: VPXT6R, VPXT6R SST Dimensions (DiaxD): 248mm x 89mm

> In-Ceiling Round Speaker: VPXT8R Dimensions (DiaxD): 295mm x 95mm

> > Sold in pairs (Except VPXT6R SST)

#### **EXTREME SQUARE ADAPTERS**





Square Adapter with Grille VPXT6SQ Dimensions (WxH): 125mm x 125mm VPXT8SQ Dimensions (WxH): 302mm x 302mm

Sold in pairs

#### **LCR**





In-Wall Speakers: VP62 LCR, VP66 LCR Dimensions (WxHxD): 141mm x 225mm x 90mm

Sold as each

#### SINGLE STEREO











VP66 SST/SUR VP46R SST/SUR VP62R SST/SUR VP66R SST/SUR VP86R SST/SUR

6" Speaker: VP66 SST/SUR Dimensions (HxWxD): 213mm x 311mm x 89mm

> 4" Speaker: VP46R SST/SUR Dimensions (DiaxD): 175mm x 95mm

6" Speakers: VP62R SST/SUR, VP66R SST/SUR Dimensions (DiaxD): 248mm x 121mm

> 8" Speaker: VP86R SST/SUR Dimensions (DiaxD): 295mm x 149mm

> > Sold as each

#### PRECONSTRUCTION ACCESSORIES



**Brackets** 

Large Round

Cover plate





Enclosures



Backcan



Medium and Large Round Acoustic Enclosures

#### **SUBWOOFERS**















Subwoofer: BPS8

Dimensions (HxWxD): 235mm x 313mm x 610mm Required Accessory: VPBPC4R or VPBPC6R

Subwoofer: BPS6 TL

Dimensions (HxWxD): 1000mm x 279mm x 86mm Required Accessory: VPBPC3R TL or VPBPC3R

Subwoofer: BPS6

Dimensions (HxWxD): 200mm x 303mm x 400mm Required Accessory: VPBPC3R

Sold as each Requires DSP 2-150 MKII or DSP 8-130 MKII amplification.







**VPSUB** 

VP85 W

10" Speaker: VPSUB Dimensions (WxHxD): 381mm x 381mm x 98mm

> Woofer: VP85R W Dimensions (DiaxD): 295mm x 98mm

Woofer: VP85 W Dimensions (HxWxD): 406mm x 254mm x 98mm

Sold as each


## ARCHITECTURAL SERIES

Sonance Architectural Series products provide the ultimate blend of high performance and premium aesthetics. The completely flush and bezel-less grilles disappear into the surrounding ceiling surface while the state-of-the-art driver materials and cutting-edge design sets a new standard in audiophile sound quality.

## Custom Installation with a Standardized Process



Precision engineered Mounting Platforms provide flexibility to align with light fixtures or ceiling features and deliver the highest quality result in drywall, plaster, wood and other solid surfaces.



## ARCHITECTURAL SERIES

#### **DISCREET OPENING**







AS38RS

Round Grille

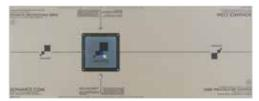
Square Grille

AS38RS Dimensions (DiaxD): 98mm x 97mm


Available in 13mm and 16mm



Discreet Gypsum Mounting Platform Round



Discreet Gypsum Mounting Platform Square



Discreet Gypsum Mounting Platform SQ & R

16mm Discreet Gypsum Mounting Platform SQ or R
13mm Discreet Gypsum Mounting Platform SQ or R
Discreet Solid Surface Mounting Platform SQ & R
Dimensions (WxHxD): 305mm x 810mm x 37mm

Sold as each

#### **MEDIUM**








Square Grille

AS68RS Dimensions (DiaxD): 203mm x 132mm

#### Available in 13mm and 16mm



Medium Gypsum Mounting Platform Round



Medium Gypsum Mounting Platform Square



Medium Gypsum Mounting Platform SQ & R

16mm Medium Gypsum Mounting Platform SQ or R 13mm Medium Gypsum Mounting Platform SQ or R Medium Solid Surface Mounting Platform SQ & R

Dimensions (WxHxD): 416mm x 772mm x 97mm

Sold as each

#### **BANDPASS SUBWOOFERS**

Requires DSP 2-150 MKII or DSP 8-130 MKII amplification.









BPS

ASBPC6RS

Round Grille So

Subwoofer: BPS8
Dimensions (HxWxD): 235mm x 313mm x 610mm
Required Accessories: ASBPC6RS, Medium Mounting Platform









BPS6 TL

ASBPC3RS TL Round Grille

nd Grille Square Grille

Subwoofer: BPS6 TL

Dimensions (HxWxD): 1000mm x 279mm x 86mm

Requires Accessories: ASBPC3RS TL, Gypsum Mounting Platform

Available in 13mm and 16mm (in-wall applications & shallow depth construction)





Discreet Gypsum Mounting Platform TL (Round)





Discreet Gypsum Mounting Platform TL (Square)









C3RS Round Grille

Grille Square Grille

Subwoofer: BPS6

Dimensions (HxWxD): 200mm x 303mm x 400mm Requires Accessories: ASBPC3RS, Discreet Mounting Platform

## **INVISIBLE SERIES**

Sonance Invisible Series is the ultimate expression in architectural audio. Installed into the wall or ceiling and then finished over with the surrounding surface, Invisible Series speakers deliver ambient music that emanates throughout the space with no visual footprint.

#### Audio That Becomes Part of the Wall



Sonance Invisible Series speakers are finished over with the same material as the adjoining wall or ceiling surface, including regular drywall finishing compound and paint, wallpaper, wood veneer, or even venetian plaster.

#### Wide Dispersion



Sonance Invisible Series features a best-in-class 170° of dispersion, which means the sound is spread out wider from the speaker, delivering even volume levels and better sound quality throughout the entire space.



### **INVISIBLE SERIES**

#### **Sound Not Sight**

Sonance Invisible Series delivers unbelievable sound quality that emanates from the wall or ceiling, without any visible signs of a speaker. The space is filled with breathtaking music that seemingly comes from nowhere.



#### State-of-the-Art Design and Construction

Sonance Invisible Series speakers feature a high quality extruded aluminum chassis and injection molded polypropylene diagram for many years of reliable service and peace of mind.



## The World's Best Sounding Invisible Speaker

Sonance Invisible Series speakers reproduce the full range of frequencies, including crystal clear treble, natural midrange and deep smooth bass response. The result is best-in-class sonic performance that sets a new benchmark for the category.

#### **SPEAKERS**



IS2

Small 2-Way Speaker: IS2
Dimensions (WxHxD): 409mm x 307mm x 51mm

Sold in pairs



Large 3-Way Speakers: IS4, IS4 SST, IS4 C Dimensions (WxHxD): 410mm x 613mm x 94mm

Sold in pairs (Except IS4 SST & IS4 C)

#### WOOFER



ISW

Woofer: ISW
Dimensions (WxHxD): 410mm x 613mm x 51mm

Sold as each

#### **CUSTOM PARTS**



IS2 Small Space Saver



IS4, IS4 SST, and ISW Large Space Saver



IS2 Small Enclosure



IS4, IS4 SST, ISW Large Enclosure

## **AMPLIFIERS**

When it comes to reliable distributed audio, nobody has been doing it longer than Sonance. Building from the legacy of the SonAmp 260, recognized as the industry's first distributed audio amplifier, the new range of Sonance Digital and DSP Amplifiers utilizes cutting-edge technology to bring out the absolute best sonic performance from Sonance speakers. The versatile feature-set allows them to be integrated into third-party control systems for simplicity and ease of use.

#### Ready for the Future of High-Resolution Audio



At the core of every DSP amplifier is a powerful 24 bit/96K DAC, capable of handling a full 4608 Kbps of audio data. The DSP amplifiers enable listeners to enjoy the full clarity and output of whatever audio passes through, from MP3 to full High Resolution Audio. Sonance DSP amplifiers prepare your audio system for what's next.



## **AMPLIFIERS**




#### **Amazing Audio in Any Environment**

The new line of DSP amplifiers feature SonARC (Sonance Advanced Room Correction), which offers hundreds of EQ presets designed specifically for Sonance speakers available through simple pull down menus. The presets enable effortless DSP without the need for additional hardware, software and more importantly, time. Additionally, should there be a need for further customization, SonARC provides a 10-band parametric EQ to optimize sonic performance in any space.



#### **DIGITAL AMPLIFIERS**



#### **DSP AMPLIFIERS WITH SONARC V2**



#### **Digital Input Module**

The Digital Input Module (DIM) is the ultimate performance enhancement to any Sonance distributed audio system. When paired with a SONAMP DSP amplifier, the DIM allows for a direct connection to a digital source ensuring the signal passes through to the sophisticated 24 bit/96kHz capable DAC in the amplifier with the shortest signal path possible and at the highest performance level.

#### **DIGITAL INPUT MODULE**

200W RMS (4 Ohms)



Digital Input Module
Dimensions (WxHxD): 76mm x 38mm x 87mm
Dimensions with RCAs (WxHxD): 76mm x 38mm x 94mm

# SURROUND SOUND REFERENCE

Sonance takes entertainment to a whole new level with a range of purpose-built products that are specifically designed to bring out the best in television, movies, gaming and concerts. From living rooms to dedicated home theater spaces, the complete range of Sonance Surround Sound products deliver an intense and impactful experience to your home.

#### Purpose-Built for the Ultimate Sound



Created for AV Designers building systems that require the best surround sound available with a look that fits the space aesthetically, Sonance Reference provides truly incredible sound. Engineered for an amazing cinema experience in any room, Sonance Reference has options for in-wall, in-ceiling, cabinet speakers and in-wall subwoofers.



## Reference in-wall, in-ceiling and LCR cabinet speakers



#### **Material Matters**

Sonance Reference utilizes state of the art driver materials to deliver tight punchy bass and crystalclear dialog, the key to achieving surround sound that is both natural and exhilarating.



#### **Integrated Cabinets for Amazing Sound**

Sonance Reference in-wall and in-ceiling speakers feature an integrated cabinet design that delivers optimum sonic performance, while reducing sound transfer into adjoining rooms.





#### Mix and Match

No two spaces are the same, which is why Reference Series speakers are designed to be mixed and matched to suit any room layout. The consistent drivers and crossover design allows for in-wall, in-ceiling or cabinet speakers to be combined without compromising the sonic performance of the system.

#### **IN-WALL**





R2SUR

In-Wall Speakers: R2, R2SUR
Dimensions (WxHxD): 225mm x 886mm x 98mm

Sold as each





R1SUR

In-Wall Speakers: R1, R1SUR Dimensions (WxHxD): 225mm x 552mm x 98mm

Sold as each

#### **IN-CEILING**





R1C

R1SURC

In-Ceiling Speakers: R1C, R1CSUR
Dimensions (WxHxD): 350mm x 350mm x 192mm

Sold as each

#### REFERENCE LCR CABINET



LCR Cabinet: R1CAB
Dimensions (WxHxD): 191mm x 559mm x 179mm

Sold as each

# SURROUND SOUND REFERENCE

Reference In-Wall subwoofers deliver the big bass of a large cabinet subwoofer without sacrificing floor space, while the micro trim grille provides a clean and discreet aesthetic that can be painted to match the surrounding wall color.

#### **Constructed for Superior Performance**



Sonance Reference in-wall subwoofers utilize large neodymium magnets, dual inverted spiders and a rigid laminated carbon fiber cone to achieve deep, impactful bass from a shallow design that can be installed into a standard 2x4 wall cavity.



## REFERENCE IN-WALL SUBWOOFERS



#### In-Wall Subwoofers

Sonance Reference in-wall subwoofers feature a specialized cabinet design that is installed leaving only the low-profile grille visible in the room. Installed prior to drywall, this unique in-wall form factor delivers the output of a large cabinet subwoofer without sacrificing floor space or compromising the aesthetics of the room.

#### **IN-WALL SUBWOOFERS**



10" Subwoofer: R10SUB
Dimensions (WxHxD): 265mm x 265mm x 80mm

12" Subwoofer: R12SUB Dimensions (WxHxD): 314mm x 314mm x 80mm

10" Enclosure: R10SUB ENC Dimensions (WxHxD): 362mm x 1200mm x 87mm

12" Enclosure: R12SUB ENC Dimensions (WxHxD): 362mm x 1800mm x 87mm

Sold as each

#### **IN-WALL SYSTEMS**



R10SUB ENC System
Includes 2 Subwoofers, 2 Enclosures, 1 DSP 2-150

R12SUB ENC System Includes 2 Subwoofers, 2 Enclosures, 1 DSP 2-750

Sold as systems

## SURROUND SOUND CABINET SUBWOOFERS

Sonance Cabinet Subwoofers include built-in wireless technology and app based room correction, optimizing placement of the subwoofer anywhere in the room. The integrated amplifier with a completely sealed amp plate provides low frequency impact for even the biggest room, while the rear or bottom mounted controls provide quick access to adjust the subwoofer as needed.

# SONARC<sup>™</sup>V2 Sonance Advanced Room Correction

#### One App, Two Simple **Set-up Options**

- · The SonARC app allows you to instantly configure the Impact Subwoofer for great playback with key adjustment at your fingertips.
- · Let Sonance adjust the Impact Subwoofer to the room with SonARC customization within the app.



#### **Impact Subwoofers**

Sonance Impact Subwoofers are built to deliver powerful, accurate, low-distortion bass to any room. Featuring glass fiber woofer cones, a sealed amp plate and front facing port design; Impact Subwoofers are the perfect choice for watching TV or movies, playing video games and listing to music.



## IMPACT CABINET SUBWOOFERS



Elegant Piano-Black Finish

Impact Subwoofers feature a high gloss pianoblack finish and black cloth speaker grille to deliver an elegant and minimalistic aesthetic. The cabinet dimensions have been kept to a minimum to reduce the visual impact in the room.



Sonance Impact Subwoofers are available in three sizes and power levels to deliver the perfect amount of bass for any room size and every application. The different dimension options also provide the flexibility to select the correct size to fit into cabinetry or hide behind furniture.









8" Subwoofer: i8

Dimensions (WxHxD): 305mm x 356mm x 305mm

10" Subwoofer: i10

Dimensions (WxHxD): 356mm x 406mm x 356mm

12" Subwoofer: i12

Dimensions (WxHxD): 406mm x 457mm x 406mm

Sold as each

#### **WIRELESS TRANSMITTER**





Wireless Transmitter
Dimensions (WxHxD): 30mm x 79mm x 64mm

Sold as each

# SURROUND SOUND CABINET SUBWOOFERS

The Sonance D8 Subwoofer delivers remarkably powerful bass from an ultra-compact cabinet featuring two powerful opposing 203mm square drivers. Paired with the optional wireless transmitter and SonARC DSP technology, the D8 placement becomes completely flexible allowing it to live virtually anywhere in the room.

#### **Dual Driver Technology**



# SONARC<sup>™</sup> V2 Sonance Advanced Room Correction

# One App, Two Simple Set-up Options

- The SonARC app allows you to instantly configure the Impact Subwoofer for great playback with key adjustment at your fingertips.
- · Let Sonance adjust the Impact Subwoofer to the room with SonARC customization within the app.





## **D8 CABINET SUBWOOFERS**

### **D8 SUBWOOFER**









8" Subwoofer: D8
Dimensions (WxHxD): 191mm x 191mm x 229mm

Sold as each Available in black and white



The Sonance D8 subwoofer features two powerful vibration-canceling 203mm square drivers, wireless connectivity and our SonARC for subwoofers DSP technology, all within a sleek ultra-compact cabinet.

## WIRELESS TRANSMITTER





Wireless Transmitter
Dimensions (WxHxD): 30mm x 79mm x 64mm

Sold as each

## SOUNDBAR

Sonance Soundbars offer a wide range of solutions that fit any flat screen TV from 50" up to 85". Our fixed width soundbars provide a clean aesthetic while our adjustable width soundbars offer onsite adjustability, giving you the ability to perfectly match the width of any television. The minimalistic black perforated metal grille provides a seamless aesthetic that complements modern television designs, while the true 3-way speaker configuration and state-of-the-art driver materials deliver best-in-class sonic performance, with clarity, wide sound stage and extremely natural sound.

## Match the Width of Your TV, Perfectly



Sonance Soundbars features sliding end grilles that are adjusted without the use of any tools. Simply loosen the thumbscrew on the back and slide the grille out to perfectly match the width of the display. It couldn't be easier.



## SOUNDBAR



### Putting the Sound in Soundbar

Sonance Soundbars utilize the same cutting edge technology and state-of-the-art materials developed for its award winning Visual Performance Series. This has resulted in best-in-class performance and what is widely considered to be the world's best sounding soundbars.



## World's Only True 3-Way Design

Each of the three speaker chambers feature a coaxial 25mm powder-coated aluminum tweeter, a 102mm laminated Kevlar and Nomex midrange, paired with dual 114mm laminated Kevlar and Nomex woofers. This combination delivers sound which is both natural and precise.



#### **Extruded Aluminum and Perforated Steel**

Sonance Soundbars are constructed from the highest quality materials including aircraft grade extruded aluminum and powder-coated perforated steel. This provides extraordinary durability, preventing deforming and discoloring over time.

#### **SOUNDBAR**



SB46-65

Soundbar: SB46-55 Dimensions (Width): 1227mm (Display Size): Diagonal 1397mm

Sold as each

Soundbar: SB46-65

Dimensions (Width): 1445mm (Display Size): Diagonal 1651mm

Sold as each



Soundbar: SB46-75

Dimensions (Width): 1667mm (Display Size): Diagonal 1905mm

Sold as each

Soundbar: SB46-85

Dimensions (Width): 1911mm (Display Size): Diagonal 2159mm

Sold as each

#### ADJUSTABLE-WIDTH SOUNDBAR



Soundbar: SB46M Dimensions (Adj. WxHxD): 1114mm - 1514mm x 134mm x 65mm

Sold as each



SB46L Soundbar

Soundbar: SB46L

Dimensions (Adj. WxHxD): 1562mm - 1964mm x 134mm x 65mm

Sold as each

#### SUGGESTED SPEAKER PAIRING



VP46R SST/SUR

4" Speaker Dimensions (DiaxD): 175mm x 95mm

Sold as each

#### SUGGESTED SUBWOOFER PAIRING



i10

10" Subwoofer Dimensions (WxHxD): 356mm x 406mm x 356mm

Sold as each

# THE NEW LANDSCAPE OF OUTDOOR AUDIO

Sonance continues its award-winning audio philosophy outdoors, with a range of all-weather products that are designed to deliver best-in-class performance and best looking aesthetics in every exterior environment. From courtyards and patios to entire residential estates and resort gardens, Sonance is the undisputed leader in high fidelity sound for the great outdoors.



# TRADITIONAL SPEAKER PLACEMENT

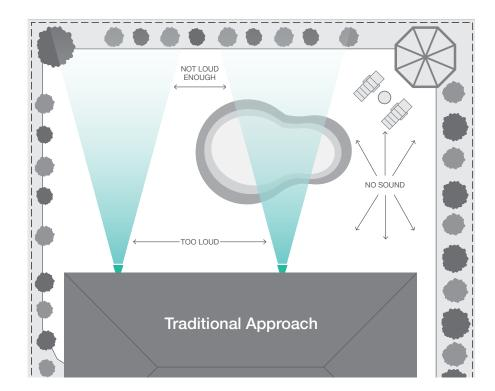
In typical outdoor audio installations a pair of speakers are placed in one location and usually on the same plane. The result can produce various undesirable effects.

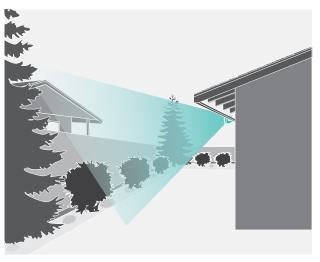
#### **Uneven Volume**

Speaker placement in one location creates very loud areas near those speakers and little to no sound further away. This can impact furniture arrangements and natural gathering areas.

### **Unbalanced Coverage**

It is easy to move in and out of the left and right channels and miss discrete information in the audio.





### **Unwanted Noise**

Audio can spill over to neighboring properties creating unwanted disturbances.

#### A BETTER APPROACH

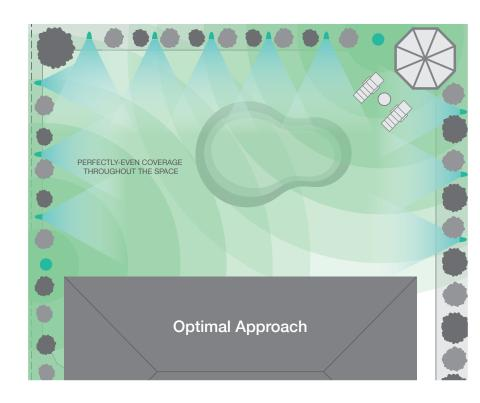
Creating a system composed of satellite speakers, subwoofers, amplifiers and DSP technology helps envelop a space fully in clear and balanced audio.

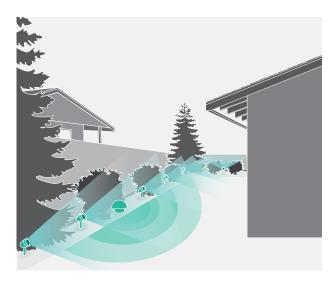
#### **Even Volume**

This approach is similar to a well layered lighting design that has no hot spots or dark spots, but rather provides smooth even coverage throughout the area.

### **Immersive Sound**

With satellite speakers and buried subwoofers strategically arranged around the perimeter of the property, audio is able to cover the area from all angles and comfortably immerse the audience.





### No Disturbances

By positioning the system's speakers and subwoofers toward the listening area, no sound is projected out to the neighbors.

## SONANCE LANDSCAPE SERIES

Sonance Landscape Series is a fully scalable and bespoke premium outdoor audio system that delivers perfectly even coverage and unbelievable sound quality throughout any size space. Capable of impeccable fidelity at any volume and powerful output while hidden among landscape elements, SLS continues the Sonance standard of performance and design working in harmony to deliver an exceptional experience in any outdoor environment.

## Fully Scalable and Totally Expandable



Sonance Landscape Series speakers and subwoofers feature the Sonance Laminated Core Transformer with an adjustable tap for custom system configuration in any application. Flexibility for 8 Ohm or 70V/100V settings, SLS speakers and subwoofers can be easily tuned for large open spaces with many speakers or intimate areas with few speakers, optimizing each piece of the system for a completely tailored experience.



## SONANCE LANDSCAPE SERIES



### Satellite Speakers

Sonance Landscape Series satellite speakers are designed borrowing proven successful performance features of other Sonance products. With new larger Klippel distortion treated drivers as seen in VP Extreme and the same Sonance Laminated Core Transformer as Sonance Professional Series products, SLS satellites provide smooth, effortless bass and clear and natural treble.



### Smooth and Powerful Bass Response

Sonance Landscape Series subwoofers are available in 305mm and 381mm in-ground or 305mm hardscape solutions. With a laminar flow port supporting the in-ground subs and the Sonance Laminated Core Transformer featured in all three subs, Sonance Landscape Series subwoofers offer the perfect punch for outdoor environments, filling the space with depth and detail.





### **SATELLITES**



LS6T SAT



LS4T SAT

LS6T SAT Speaker Dimensions (Dia): 165mm

LS4T SAT Speaker Dimensions (Dia): 114mm

Sold as each

### **SUBWOOFERS**







LS12T SUB



HS12T SUB

Sunwoofer: LS15T SUB
Overall Dimensions (WxH): 540mm x 853mm

Subwoofer: LS12T SUB Overall Dimensions (WxH): 431mm x 740mm

Subwoofer: HS12T SUB
Dimensions (WxHxD): 410mm x 410mm x 410mm

Sold as each

## SONANCE LANDSCAPE SERIES

Sonance Landscape Series has the output and sound performance required for large scale commercial applications or residential spaces, large or small.

## **Premium Durability and Performance**





## SONANCE LANDSCAPE SERIES

#### Weather the Elements



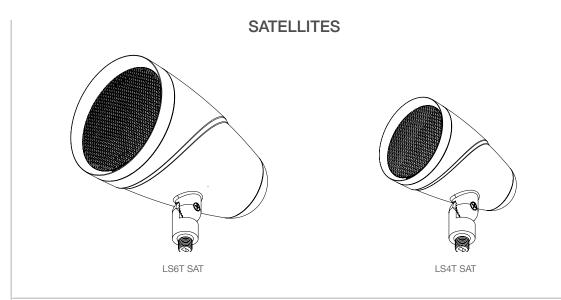
The Sonance Landscape Series speakers and subwoofers are designed to operate under the most extreme weather conditions, from -29 to 88 C.

Triple sealed enclosures, waterproof connectors and marine grade components ensure SLS will stand up to the harshest elements including surf, sun, sand and snow.

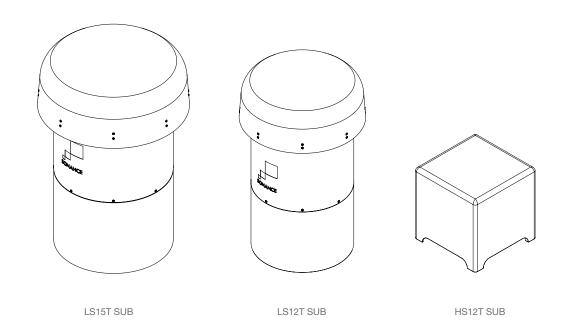
#### Flexible Installation



Sonance Landscape Series speakers feature versatile mounting hardware options, allowing them to be positioned strategically to create the optimal sound experience



### **SUBWOOFERS**



## SONARRAY

SONARRAY SR1 is a satellite and subwoofer speaker system that raises the bar on affordable outdoor audio. The SR1 system delivers amazing sound quality and perfectly even volume levels throughout the space. SONARRAY brings a whole new level of atmosphere and ambiance to backyard entertaining.

## Perfect Quality, Perfect Coverage



Sonarray is a complete landscape system designed to cover areas of 185 to 232 square meters of listening space. Beginning with 8 satellite speakers, one in-ground subwoofer and a single amplifier, the system can expand to an additional 8 speakers and a second subwoofer for a total of 16 speakers and 2 subwoofers on a single amplifier.



## SONARRAY

### Satellite Speakers

SONARRAY SR1 includes eight satellite speakers that feature full-range drivers to deliver crystal clear sound. By positioning the satellites around the perimeter of the backyard facing inwards, the space is enveloped in high quality sound at the perfect volume, without loud zones or dead spots.

#### Subwoofer

The SONARRAY SR1 features an 203mm dual voice coil subwoofer, which delivers incredibly smooth bass. The SR1's subwoofer radiates sound throughout the same area as the eight satellite speakers, pairing even bass with breathtaking fidelity and clarity.

### **Bring It All Together**

The last piece of SONARRAY SR1 is the SR 2-125 amplifier. With presets designed for SONARRAY SR1, and tested for any environment, the SR 2-125 perfectly tunes and balances the SONARRAY SR1 System. A single SR 2-125 amplifier will support an SR1 System of 8 speakers and 1 subwoofer or can support an expanded system for greater area coverage. Anywhere from 8 speakers and 1 subwoofer up to 16 speakers and 2 subwoofers can be configured on a single SR 2-125 amplifier.



#### SONARRAY SR1 SYSTEM



SONARRAY SR1 System with SR 2-125 Amplifier

SONARRAY SR1 System without Amplifier

Sold as systems

SONARRAY SR1 can be expanded for up to 16 speakers and 2 subwoofers on a single amplifier.

#### SR 2-125 AMPLIFIER



## Amplifier: SR 2-125

Dimensions with feet (WxHxD): 219mm x 54mm x 427mm

#### SONARRAY SR1 SAT 4-PACK



SR1 SAT 4-PACK Overall Dimensions (LxDia): 165mm x 105mm

Sold as a 4-pack

### **SONARRAY SR1 SUB**



Subwoofer: SR1SUB Overall Dimensions (LxDia): 559mm x 381mm

Sold as each

## SONARRAY

Great in backyards and patios, the SONARRAY system of satellite speakers, subwoofer, and SR 2-125 Amplifier creates crystal clear audio emanating from everywhere, and raises the bar on affordable outdoor audio.

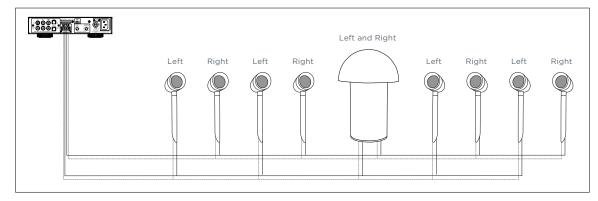
### **Product Features**



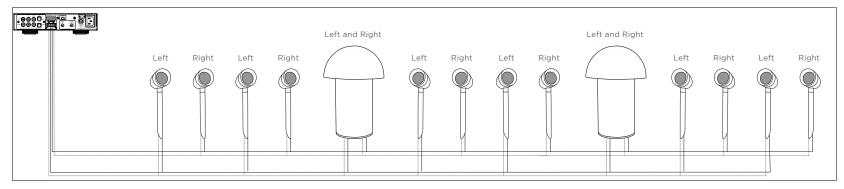
The satellite and subwoofer are finished in a neutral earth tone, allowing them to camouflage within the plants and foliage of your outdoor area.



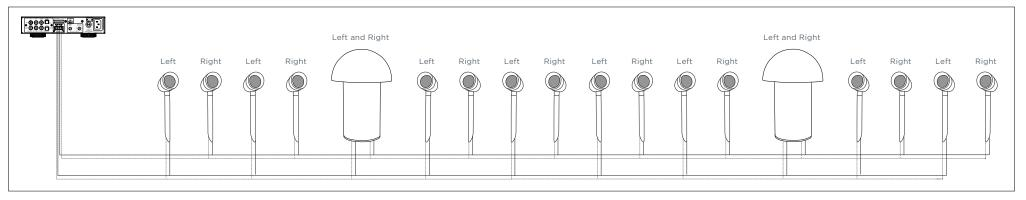
## SONARRAY CONFIGURATIONS



**SONARRAY 8:1 CONFIGURATION** 



**SONARRAY 12:2 CONFIGURATION** 



**SONARRAY 16:2 CONFIGURATION** 

## **EXTREME**

Visual Performance Extreme carries the design success of Sonance Visual Performance speakers delivered in a highly enduring construction for extreme elements making them perfect for marine environments, patios and spas.

## **VPXT6SQ & VPXT8SQ**



VP Extreme square grille adapters and grilles seamlessly transform any Extreme round speaker into a square aesthetic without the need for additional cutting. Also featuring Sonance XPC technology, square grilles will remain intact when presented with intense wind or water.



## VISUAL PERFORMANCE EXTREME

#### Extreme

With extreme circumstances in mind, Sonance developed Extreme Post Capture grille retention technology (XPC) to securely grip each Extreme grille to its speaker. This protects the grilles from harsh encounters with wind and high pressure washing.



### **SQUARE ADAPTERS**





Grille: VPXT8SQ
Dimensions (WxH): 279mm x 279mm

Grille: VPXT6SQ
Dimensions (WxH): 251mm x 251mm

Sold in pairs

#### RECTANGLE SPEAKER



VPXT6

Speaker: VPXT6

Dimensions (WxHxD): 213mm x 311mm x 64mm

Sold in pairs

### **ROUND SPEAKERS**



VPXT8R



VPXT6R



VPXT6R SST

Speaker: VPXT8R Dimensions (DiaxD): 295mm x 95mm

Speakers: VPXT6R, VPXT6R SST Dimensions (DiaxD): 248mm x 89mm

Sold in pairs (Except for VPXT6R SST)

## MARINERS AND ROCKS

Sonance has a range of high performance outdoor speakers for any traditional installation. Rock speakers and subwoofers in natural colors and textures are designed to hide in garden beds. Mariner speakers are perfect for courtyards and patios. Extreme in-wall and in-ceiling speakers are great for outdoor rooms, under eaves and demanding marine applications.

### **Sonance Outdoor Speakers**



Sonance Mariner outdoor speakers feature the same award-winning technology utilized in today's Visual Performance speakers. All Mariner speakers sport a sleek modern look, available in black or white color options. With seven different models to choose from, there is a speaker to suit nearly any outdoor or marine applications and the most critical ear.



## MARINERS AND ROCKS



#### Mariners

Sonance Mariner speakers feature an innovative front-mounted terminal connection that not only makes wiring easier, it safeguards the speaker terminals against moisture and the elements. Mariner speakers feature an exclusive Fastmount® bracket system that enables simple push and lock to fasten each speaker into place—no threaded knobs or extra hardware necessary. Once mounted, the speaker can be easily pivoted to direct the sound where you want it, and they will stay where you position them and not droop or slip over time. Finished with a perfect fit trim-less grille engineered to remain securely in place, Mariner speakers will contribute a sleek and clean look to any outdoor space.



#### **Rocks**

Sonance rock speakers utilize a durable weatherresistant construction that is built to withstand the harshest outdoor environments. Featuring waterproof drivers, the Sonance RK63 and RK83 deliver clean articulate sound while standing up to the elements. For those wanting even more impressive sound outdoors, the optional RK10W subwoofer features the same durable construction with a 254mm polypropylene cone woofer for added bass response.

#### **MARINERS**







MARINER 56







MARINER 64 SST



MARINER 66



MARINER 86

Small Speakers: Mariner 54, Mariner 54 SST, Mariner 56 Dimensions (WxHxD): 162mm x 256mm x 144mm

Medium Speakers: Mariner 64, Mariner 64 SST, Mariner 66 Dimensions (WxHxD): 191mm x 308mm x 174mm

Large Speaker: Mariner 86 Dimensions (WxHxD): 229mm x 356mm x 218mm

Sold in pairs (Except for Mariner 54 SST / Mariner 64 SST) Available in black and white

#### **ROCKS**





RK63

RK83

Small Rock Speaker: RK63 Dimensions (WxHxD): 349mm x 279mm x 279mm

Large Rock Speaker: RK83 Dimensions (WxHxD): 438mm x 318mm x 356mm

> Sold in pairs Available in brown and granite

### **ROCK SUBWOOFER**



RK10W Woofer

Rock Woofer: RK10W Dimensions (WxHxD): 492mm x 429mm x 365mm

> Sold as each Available in brown and granite

## PROFESSIONAL SERIES

## The New Standard in Commercial Audio.



### Performance

- · Class-leading sensitivity & sonic performance
- · Exceptional off-axis response
- · Heavy duty voice coil for longevity and reliability
- · Full-fidelity transformer for uncompromisable tonality
- · Consistent voicing across product range



## PROFESSIONAL SERIES

#### **IN-CEILING**

- · UL 1480 & UL 2043 Certified
- · 2-way pivoting tweeter
- · Finger-adjustable tap switch
- · Integrated backcan
- · One-piece magnetic grille (paintable)
- · Optional black grille
- · Optional square adapter (black or white grille)



### **PENDANT**

- · UL 1480 & UL 2239 Certified
- · 2-way pivoting tweeter
- · One-piece magnetic grille
- · Black or white (paintable) options
- · Front-mounted tap switch
- · Hanger & connector cover
- · Ships with gripple kit for mounting



#### **IN-CEILING**



PS-C63RT











PS-S43T PS-S53T

PS-S63T

PS-S83T



PS-S83WT

#### In-Ceiling Speakers

PS-C43RT Dimensions (DiaxD): 160mm x 178mm PS-C63RT Dimensions (DiaxD): 232mm x 225mm PS-C83RT Dimensions (DiaxD): 281mm x 250mm PS-C83RWT Dimensions (DiaxD): 281mm x 250mm PS-C43RTLP Dimensions (DiaxD): 232mm x 87mm PS-C63RTLP Dimensions (DiaxD): 281mm x 111mm

> Sold in pairs (Except PS-C83RWT) Available in black or white grille

#### Pendant Speakers

SURFACE MOUNT

PS-S43T Dimensions (WxHxD): 235mm x 139mm x 122mm PS-S53T Dimensions (WxHxD): 256mm x 162mm x 144mm PS-S63T Dimensions (WxHxD): 315mm x 191mm x 174mm PS-S83T Dimensions (WxHxD): 356mm x 229mm x 218mm PS-S83WT Dimensions (WxHxD): 356mm x 229mm x 218mm

> Sold in pairs (Except PS-S83WT) Available in black and white

### SURFACE MOUNT

- · UL 1480, IPX4, MIL SPEC810, & UV IEC 529 Certified
- · Powder coated aluminum grille
- · Black or white (paintable) options
- · Front-mounted tap switch
- · Front-mounted connector with cover
- · FastMount® bracket system



#### **PENDANT**









#### Pendant Speakers

PS-P43T Dimensions (DiaxH): 160mm x 279mm PS-P63T Dimensions (DiaxH): 232mm x 396mm PS-P83T Dimensions (DiaxH): 281mm x 500mm PS-P83WT Dimensions (DiaxH): 281mm x 500mm

> Sold in pairs (Except PS-P83WT) Available in black and white

#### **INVISIBLE**



IS4 C

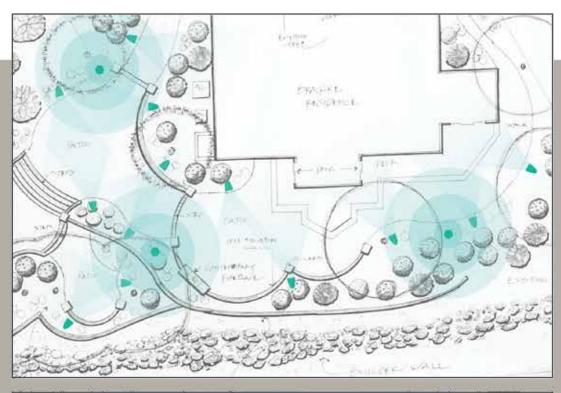
Speaker: IS4 C Dimensions (WxHxD): 356mm x 229mm x 218mm

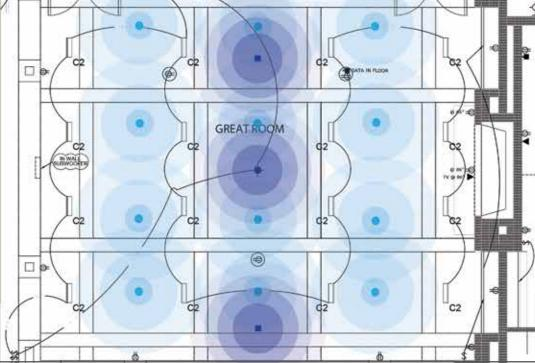
Sold as each

## **DESIGN SERVICES**

## **Customized Layouts**

Sonance offers design services to support our customers. Our role is to help you maximize the value and performance of your Sonance Speaker System. Service Representatives are available whenever you need them to make sure your system performs as expected. Contact Design Services at www.designservices@danainnovations.com





### **Outdoor Design**

Landscape Series Design Service provides a custom layout program for Landscape Series speaker systems. This service will convert any project's Landscape Plan into a discreet layout for each zone showing the best possible placement for all of the satellites and subwoofers.

## **Indoor and Commercial Design**

Sonance Design Services provides a custom layout program for all Reference, Visual Performance, Architectural Series, Invisible Series and Professional Series speaker systems.

Sonance's Design Services will convert any CAD or house plan into a customized layout for each audio zone showing the best possible placement for all speakers and subwoofers.

## iPort

iPad has become the go-to device to control the app-driven connected home. We believe that by creating ways to hold, charge and protect it, iPad transforms into an epic dedicated controller. Whether on the wall in fixed locations or free-floating throughout the home, iPort offers a range charging and mounting systems that add much-needed accessibility to iPad in home control applications.

It gets even better with optional hard buttons embedded in our enclosures that provide instant shortcuts to scenes and key functions for nearly any control system. Say hello to the iPort family of products: enhancing the user experience of the app-driven connected home.

## Hold. Charge. Protect. iPad





## **iPort**











#### **LUXEPORT**

The next level of iPort charging and mounting Available in silver, black and white finishes





Case



Wall Adapter Kit



WallStation

USB Charge Module

#### LuxePort Cases

iPad mini 4 iPad Air, Air 2, Pro 9.7", 5th & 6th Gen iPad Pro 10.5"

#### LuxePort Charging Stations

WallStation BaseStation

#### LuxePort Accessories

Wall Adapter Kit USB Charge Module

## **LAUNCHPORT** LAUNCHPORT w/ BUTTONS

Available in black and white finishes









WallStation\*\*

#### LaunchPort Sleeves

iPad mini 1, 2, 3, 4 iPad Air 1, 2, Pro 9.7", 5th & 6th Gen

#### LaunchPort Sleeve Buttons

iPad mini 1, 2, 3, 4 iPad Air 1, 2, Pro 9.7", 5th & 6th Gen

#### LaunchPort Charging Stations

LaunchPort WallStation LaunchPort BaseStation

\*BaseStation available in black and silver finishes \*\*WallStation available in black and white finishes

### **CONTROL MOUNT**



Control Mount

#### Control Mount

iPad mini 1, 2, 3

iPad Air 1, 2, Pro 9.7", 5th & 6th Gen

iPad 1, 2, 3, 4

## **SURFACE MOUNT** SURFACE MOUNT w/ BUTTONS

Available in silver, black and white finishes



Surface Mount



Surface Mount with Buttons

#### Surface Mount System

iPad mini 1, 2, 3, 4 iPad Air 1, 2, Pro 9.7", 5th & 6th Gen iPad Pro 10.5" iPad Pro 12.9"

#### Surface Mount 6 Buttons System

iPad mini 4 iPad Air 1, 2, Pro 9.7", 5th & 6th Gen iPad Pro 12.9"

#### Surface Mount 10 Buttons System

iPad mini 4 iPad Air 1, 2, Pro 9,7", 5th & 6th Gen iPad Pro 12.9"

## **xPRESS AUDIO KEYPAD**

Direct Control for Any Sonos® Device over WiFi



**xPRESS** Audio Keypad

xPRESS Audio Keypad **xPRFSS** 

## Sonance Product Index

92723

IS4, IS4 SST, ISW Large Space Saver

EΑ

26

#### DISTRIBUTED AUDIO DISTRIBUTED AUDIO CONTINUED VISUAL PERFORMANCE ARCHITECTURAL SERIES SKU MODEL UOM PAGE SKU MODEL 93000 VP42 PR 21 93041 AS38RS PR 93001 VP46 21 93042 AS68RS 93002 VP48 PR 21 93044 BPS8 21 93003 VP62 PR 93074 ASBPC6RS 93004 VP66 PR 21 93049 1/2" Medium Gypsum Mounting Platform Round PR 21 93005 VP68 93050 1/2" Medium Gypsum Mounting Platform Sqaure 93006 VP82 PR 21 93051 5/8" Medium Gypsum Mounting Platform Round PR 21 93007 VP86 93052 5/8" Medium Gypsum Mounting Platform Square PR 21 93008 VP88 93055 5/8" Solid Surface Medium Mounting Platform Round & Square EΑ 21 93117 VP38R 93324 BPS6 TL 21 PR 93335 ASBPC3RS TL Trim Ring & Grilles 93009 VP42R PR 93010 VP46R 21 93362 1/2" Discreet Gypsum Mounting Platform Round TL PR 21 VP48R 93363 1/2" Discreet Gypsum Mounting Platform Square TL 93011 PR 21 93364 5/8" Discreet Gypsum Mounting Platform Round TL 93088 VP60R PR 21 93365 5/8" Discreet Gypsum Mounting Platform Square TL 93012 VP62R PR 21 93043 BPS6 93013 VP64R 93014 VP66R PR 21 93073 ASBPC3RS PR 21 93015 VP68R 93045 1/2" Discreet Gypsum Mounting Platform Round 21 93089 VP80R PR 93046 1/2" Discreet Gypsum Mounting Platform Square 93016 VP82R PR 21 93047 5/8" Discreet Gypsum Mounting Platform Round PR 21 93048 5/8" Discreet Gypsum Mounting Platform Square 93017 VP86R 93018 VP88R PR 21 93053 5/8" Solid Surface Discreet Mounting Platform Round & Square 93120 VP3SQ Square Adapter & Grille EΑ 21 **C SERIES** 21 93029 VP4SQ Square Adapter & Grille PR PR 21 93030 VP6SQ Square Adapter & Grille C6R 93124 PR 21 93031 VP8SQ Square Adapter & Grille 93125 C6R SST 21 93019 VP66 TL PR PR 21 93020 VP62R TL **AMPLIFIERS** PR 21 93021 VP66R TL 93091 SONAMP 2-100 93022 VP62R SST/SUR TL EΑ 21 92446 SONAMP ASAP3D SE 93368 VP52R UTL PR 21 93092 **SONAMP 12-50** 22 93338 VPXT6 PR 93378 **DSP 2-150 MKII** PR 22 93339 VPXT6R 93379 **DSP 2-750 MKII** EΑ 22 93340 VPXT6R SST 93331 **DSP 8-130 MKII** 22 22 93341 VPXT8R PR 93135 SR 2-125 93342 VPXT6SQ Square Adapter & Grille 93099 Digital Input Module 93343 VPXT8SQ Square Adapter & Grille PR 22 22 22 EΑ 93028 VP62 LCR VISUAL PERFORMANCE ACCESSORIES 93084 VP66 LCR EΑ 22 92246 93023 VP46R SST/SUR EΑ Large Rectangle Flex Bracket 22 92336 EΑ Medium Rectangle Flex Bracket 93024 VP62R SST/SUR 22 93025 VP66R SST/SUR EΑ 92470 Small Rectangle Flex Bracket EΑ 22 92247 Large Round Flex Bracket 93026 VP86R SST/SUR EΑ 22 92337 VP66 SST/SUR Medium Round Flex Bracket 93027 22 92471 EΑ Small Round Flex Bracket 93044 BPS8 22 93097 VPBPC6R EΑ 92344 Medium Square Flex Bracket 22 92475 93324 BPS6 TL EΑ Medium LCR Flex Bracket 22 92066 93334 VPBPC3R TL EΑ Medium Rectangle Masonry Bracket 22 Small Rectangle Masonry Bracket 93043 BPS6 FΑ 92067 22 22 93118 VPBPC3R EΑ 91708 Large Rectangle Acoustic Enclosure 91687 Medium Rectangle Acoustic Enclosure 93353 **VPSUB** EΑ 92741 VP85R W EΑ 22 91900 Large Round Acoustic Enclosure 22 91688 92740 VP85 W EΑ Medium Round Acoustic Enclosure 92242 Large Rectangle Retrofit Enclosure **INVISIBLE SERIES** 92342 Medium Rectangle Retrofit Enclosure 92442 Small Rectangle Retrofit Enclosure IS2 PR 26 92965 92243 Large Round and SQ Retrofit Enclosure 92966 IS4 PR 26 92343 Medium Round and SQ Retrofit Enclosure EΑ 92967 ISW 26 92443 Small Round and SQ Retrofit Enclosure 92968 IS4 SST EΑ 26 92836 Medium LCR Retrofit Enclosure 40127 IS4 C EΑ 26 92969 IS2 Small Enclosure EΑ 26 IS4, IS4 SST, ISW Large Enclosure 92970 EΑ 26 92722 IS2 Small Space Saver EΑ 26

**PAGE** 

24

24

24

24

24

24

24

24

24

24

24

24

24

24

24

24

24

24

24

24 24

24

21

21

28

28

28

28

28

28

28

28

**UOM** 

EΑ

PR

EΑ

EΑ

EΑ

EΑ

EΑ

EΑ

EΑ

EΑ

EΑ

5PR

5PR

5PR

5PR

5PR

5PR

5PR

EΑ

PR

PR

EΑ

EΑ

EΑ

EΑ

PR

PR

PR

PR

PR

PR

EΑ

## Sonance Product Index

SURROL	IND SOUND			OUTDOOR		
REFERENC	DE CONTRACTOR OF THE CONTRACTO			SONANCE LANDSCAPE SERIES		
SKU 93344 93345 93346 93347 93347 93351 93352 93354 93355 92874 92875	MODEL R1 R1SUR R2 R2SUR R1CAB R1C R1CSUR R1CSUR R1OSUB R10SUB R12SUB R10SUB ENC R12SUB ENC	UOM EA EA EA EA EA EA EA EA	PAGE 30 30 30 30 30 30 30 30 30 32 32 32 32 32		A A A A A	PAGE 42 42 42 42 42
93376 93377	R10SUB ENC System R12SUB ENC System	EA EA	32 32	93411 LS6T SAT/LS12T 8.2 SYSTEM w/ DSP EA 93412 LS6T SAT/LS15T 8.1 SYSTEM w/ DSP EA		-
VISUAL PE	RFORMANCE			SONANCE LANDSCAPE SERIES 8 OHM SYSTEMS		
93023 93024 93025 93026	VP46R SST/SUR VP62R SST/SUR VP66R SST/SUR VP86R SST/SUR	EA EA EA	22 22 22 22	93383 LS6T SAT/LS12T 4.1 SYSTEM w/ 2 DSP 2-750 MKII EA 93413 LS6T SAT/LS12T 4.1 SYSTEM w/ 2 DSP 2-150 MKII EA		-
93027	VP66 SST/SUR	EA	22	SONANCE LANDSCAPE SERIES 70V SYSTEMS		
<b>SOUNDBA</b> 93425 93426 93427	SB46-55 SB46-65 SB46-75	EA EA EA	38 38 38	92925 Ground Post 19" EA 92924 Ground Stake 9" EA 92927 Tree Mount EA 92926 Surface Mount EA  SONARRAY	A A	-
93428 93086 93087	SB46-85 SB46M SB46L	EA EA EA	38 38 38	93134 Sonarray SR1 System + Amplifier EA 92983 Sonarray SR1 System EA	A	46 46
	SUBWOOFERS	<b>-</b>	0.4	93135 SR 2-125 Amplifier EA 93139 SR1 SUB EA		46 46
93356 93357 93358 93359 93374 93360	i8 i10 i12 D8 BLK D8 WHT Wireless Transmitter	EA EA EA EA EA	34 34 34 36 36 34	93405 SR1 SAT 4-Pack EA  VP EXTREME  93338 VPXT6 93339 VPXT6R 93340 VPXT6R SST 93341 VPXT8R 93342 VPXT6SQ Square Adapter & Grille	R R A	50 50 50 50 50
COMME				93343 VPXT8SQ Square Adapter and Grille PF		50
PROFESSI 40130 40131 40132 40133 40181 40182 40147 40148 40143 40149 40144 40150 40145 40151 40146 40138 40139	PS-C43RT PS-C63RT PS-C63RT PS-C83RWT PS-C83RWT PS-C43RTLP PS-C63RTLP PS-C63RTLP PS-S43T BLK PS-S43T BLK PS-S53T BLK PS-S53T WHT PS-S63T BLK PS-S63T BLK PS-S63T BLK PS-S63T WHT PS-S63T BLK PS-S63T WHT PS-S63T BLK PS-S63T WHT PS-PS-83T WHT PS-PS-83T WHT PS-PS-83T WHT PS-PS-83T WHT PS-PS-833T WHT PS-PS-833T WHT PS-PS-833T WHT PS-PS-833WT WHT PS-P43T BLK PS-P43T WHT PS-P43T BLK	PR PR PR EA PR	52 52 52 52 52 52 52 52 52 52 52 52 52 5	MARINERS         93148       Mariner 54 WHT       PF         93149       Mariner 54 BLK       PF         93150       Mariner 56 WHT       PF         93151       Mariner 56 BLK       PF         93152       Mariner 64 WHT       PF         93153       Mariner 64 BLK       PF         93154       Mariner 66 WHT       PF         93155       Mariner 66 BLK       PF         93156       Mariner 86 WHT       PF         93157       Mariner 86 BLK       PF         93158       Mariner 54 SST WHT       PF         93159       Mariner 54 SST BLK       PF         93160       Mariner 64 SST BLK       PF         93161       Mariner 64 SST BLK       PF	R R R R R R R R R R A A A	51 51 51 51 51 51 51 51 51 51 51 51
40135 40140 40136 40141 40137 40127	PS-P63T WHT PS-P83T BLK PS-P83T WHT PS-P83WT BLK PS-P83WT WHT IS4 C	PR PR PR EA EA EA	52 52 52 52 52 52 52	92743       RK63 Granite       PF         92744       RK63 Brown       PF         92745       RK83 Granite       PF         92746       RK83 Brown       PF         92887       RK10W Woofer Granite       EA         92888       RK10W Woofer Brown       EA	R R R A	51 51 51 51 51 51

## iPort Product Index

iPORT				
CONTRO	DL MOUNT			SURFACE MOUNT CONTINUED
SKU 70094 70095 70093	MODEL Control Mount (iPad Mini 1, 2, 3) Control Mount BLK (iPad Air 1, 2, Pro 9.7", 5 <sup>th</sup> & 6 <sup>th</sup> Gen) Control Mount (iPad 1, 2, 3, 4)	UOM EA EA EA	PAGE 58 58 58	SKU MODEL 70745 Surface Mount WHT (iPad Pro 12.9") 70744 Surface Mount SLV (iPad Pro 12.9") 70719 PoE Injector 70718 PoE Splitter
LAUNCH	HPORT			70720 Glass Mounting Kit
SKU 70158 70141 70170 70142 70304 70305 70300 70301	MODEL LP Base Station BLK LP Base Station SLV LP Wall Station BLK LP Wall Station BLK LP Wall Station WHT AM.2 LP Sleeve BLK (iPad Mini 1, 2, 3, 4) AM.2 LP Sleeve WHT (iPad Mini 1, 2, 3, 4) AP.5 LP Sleeve BLK (iPad Air 1, 2, Pro 9.7", 5th & 6th Gen) AP.5 LP Sleeve WHT (iPad Air 1, 2, Pro 9.7", 5th & 6th Gen)	UOM EA EA EA EA EA EA	PAGE 58 58 58 58 58 58 58 58 58	SURFACE MOUNT W/ BUTTONS  SKU MODEL  70764 SM w/6 Buttons BLK (iPad Mini 1, 2, 3, 4)  70766 SM w/6 Buttons WHT (iPad Mini 1, 2, 3, 4)  70765 SM w/6 Buttons SLV (iPad Mini 1, 2, 3, 4)  70758 SM w/10 Buttons BLK (iPad Mini 1, 2, 3, 4)  70760 SM w/10 Buttons WHT (iPad Mini 1, 2, 3, 4)  70769 SM w/10 Buttons SLV (iPad Mini 1, 2, 3, 4)  70767 SM w/6 Buttons BLK (iPad Air 1, 2, Pro 9.7", 5 <sup>th</sup> & 6 <sup>th</sup> Gen)
LAUNCH	PORT SLEEVE W/ BUTTONS			70769 SM w/6 Buttons WHT (iPad Air 1, 2, Pro 9.7", 5 <sup>th</sup> & 6 <sup>th</sup> Gen) 70768 SM w/6 Buttons SLV (iPad Air 1, 2, Pro 9.7", 5 <sup>th</sup> & 6 <sup>th</sup> Gen)
SKU 70306 70307 70302 70303	MODEL AM.2 LP Sleeve w/Buttons BLK (iPad Mini 1, 2, 3, 4) AM.2 LP Sleeve w/Buttons WHT (iPad Mini 1, 2, 3, 4) AP.5 LP Sleeve w/Buttons BLK (iPad Air 1, 2, Pro 9.7", 5 <sup>th</sup> &, 6 <sup>th</sup> Gen) AP.5 LP Sleeve w/Buttons WHT (iPad Air 1, 2, Pro 9.7", 5 <sup>th</sup> & 6 <sup>th</sup> Gen)	UOM EA EA EA EA	PAGE 58 58 58 58	70761 SM w/10 Buttons BLK (iPad Air 1, 2, Pro 9.7", 5 <sup>th</sup> & 6 <sup>th</sup> Gen) 70763 SM w/10 Buttons WHT (iPad Air 1, 2, Pro 9.7", 5 <sup>th</sup> & 6 <sup>th</sup> Gen) 70762 SM w/10 Buttons SLV (iPad Air 1, 2, Pro 9.7", 5 <sup>th</sup> & 6 <sup>th</sup> Gen) 70778 SM w/6 Buttons BLK (iPad Pro 12.9") 70780 SM w/6 Buttons WHT (iPad Pro 12.9") 70791 SM w/6 Buttons SLV (iPad Pro 12.9") 70781 SM w/10 Buttons BLK (iPad Pro 12.9")
LUXEPO				70783 SM w/10 Buttons WHT (iPad Pro 12.9")
SKU 71000 71002 71001 71003 71005 71004 71009 71011	71000 LuxePort Base Station BLK 71001 LuxePort Base Station WHT 71001 LuxePort Base Station SLV 71003 LuxePort Wall Station BLK 71005 LuxePort Wall Station BLK 71004 LuxePort Wall Station WHT 71009 LuxePort Wall Station SLV 71009 LuxePort BLK (iPad Mini 4) 71011 LuxePort SLV (iPad Mini 4) 71010 LuxePort SLV (iPad Mini 4) 71011 LuxePort SLV (iPad Air, Air 2, Pro 9.7", 5th & 6th Gen) 71014 LuxePort BLK (iPad Air, Air 2, Pro 9.7", 5th & 6th Gen) 71015 LuxePort SLV (iPad Air, Air 2, Pro 9.7", 5th & 6th Gen) 71016 LuxePort BLK (iPad Pro 10.5") 71017 LuxePort WHT (iPad Pro 10.5") 71018 LuxePort Wall Adapter Kit BLK 71000 LuxePort Wall Adapter Kit SLV 71018 LuxePort USB Charge Module BLK 71020 LuxePort USB Charge Module WHT	UOM EA EA EA EA EA EA EA EA EA EA EA EA EA	PAGE 58 58 58 58 58 58 58 58	70782 SM w/10 Buttons SLV (iPad Pro 12.9") 70719 PoE Injector 70718 PoE Splitter   xPRESS  SKU MODEL 70800 xPRESS Keypad
71012 LuxePo 71014 LuxePo 71013 LuxePo 71015 LuxePo 71017 LuxePo 71016 LuxePo 71006 LuxePo 71008 LuxePo 71007 LuxePo 71018 LuxePo 71020 LuxePo			58 58 58 58 58 58 58 58 58 58 58 58	
SURFAC	E MOUNT			
SKU 70700 70702 70701 70722 70724 70723 70703 70705 70704 70796 70798 70797 70743	MODEL Surface Mount BLK (iPad Mini 1, 2, 3) Surface Mount WHT (iPad Mini 1, 2, 3) Surface Mount SLV (iPad Mini 1, 2, 3) Surface Mount BLK (iPad Mini 4) Surface Mount WHT (iPad Mini 4) Surface Mount SLV (iPad Mini 4) Surface Mount BLK (iPad Air 1, 2, Pro 9.7", 5 <sup>th</sup> & 6 <sup>th</sup> Gen) Surface Mount WHT (iPad Air 1, 2, Pro 9.7", 5 <sup>th</sup> & 6 <sup>th</sup> Gen) Surface Mount SLV (iPad Air 1, 2, Pro 9.7", 5 <sup>th</sup> & 6 <sup>th</sup> Gen) Surface Mount BLK (iPad Pro 10.5") Surface Mount WHT (iPad Pro 10.5") Surface Mount BLK (iPad Pro 10.5") Surface Mount BLK (iPad Pro 10.5") Surface Mount BLK (iPad Pro 12.9")	UOM EA EA EA EA EA EA EA EA EA	PAGE 58 58 58 58 58 58 58 58 58 58 58 58 58	

UOM

UOM

EΑ

EΑ EΑ EA EA EΑ EΑ EΑ EΑ EΑ EΑ EΑ EΑ

EΑ EΑ EA EA EA EA

UOM

EΑ

EΑ EΑ EΑ EΑ EΑ

PAGE

PAGE

PAGE 58



 $\hbox{$@2018$ Dana Innovations. All rights reserved. Sonance, iPort and TRUFIG are registered trademarks of Dana Innovations.}$ 

Due to continuous product improvement, all features and specifications are subject to change without notice. For the latest Sonance product specification information visit our website: www.sonance.com